# **Package Contents**



### **Supported Products**

The Quick Mount is compatible with the GigaBeam<sup>™</sup>, LTU<sup>™</sup> Lite, NanoBeam<sup>®</sup>, NanoStation<sup>®</sup>, NanoStationloco, and UniFi<sup>®</sup> Building-to-Building Bridge.

- NBE-2AC-13, NBE-M5-16, UBB, or GBE using the Universal Ball Mount
- NBE-5AC-Gen2 or NBE-M5-19 using the Universal Ball Mount and Metal Washer
- loco5AC, NS-5AC, or LTU-Lite using the Ball Mount Assembly



### **Hardware Overview**



Stacking Washer

Part of the Quick-Mount assembly that locks the Rotation Collar into place.

2 Rotation Collar

Part of the Quick-Mount assembly that stabilizes the base of the Mount Arm.

3 Mount Arm

Adjustable mount compatible with a variety of Ubiquiti CPE devices.

4 Ball Mount Washer

Used in conjunction with the Universal Ball Mount when installing the NBE-5AC-Gen2 or NBE-M5-19.

5 Universal Ball Mount

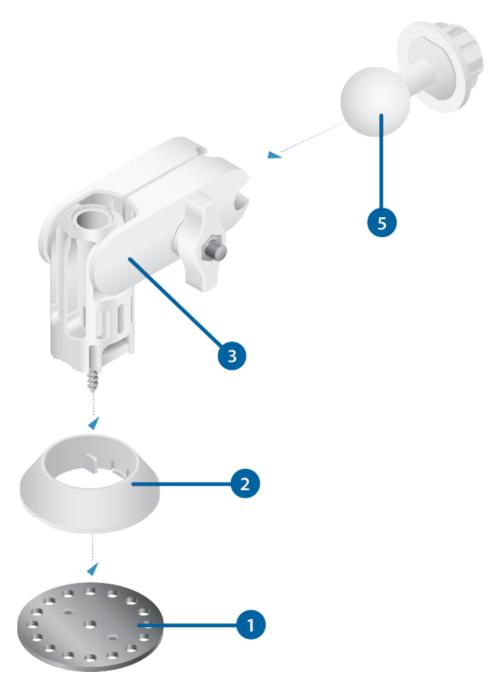
Used when installing the NBE-5AC-Gen2, NBE-2AC-13, NBE-M5-19, NBE-M5-16, UBB, or GBE.

6 Bracket Mount

### Models

- NBE-2AC-13
- NBE-M5-16
- UBB
- GBE

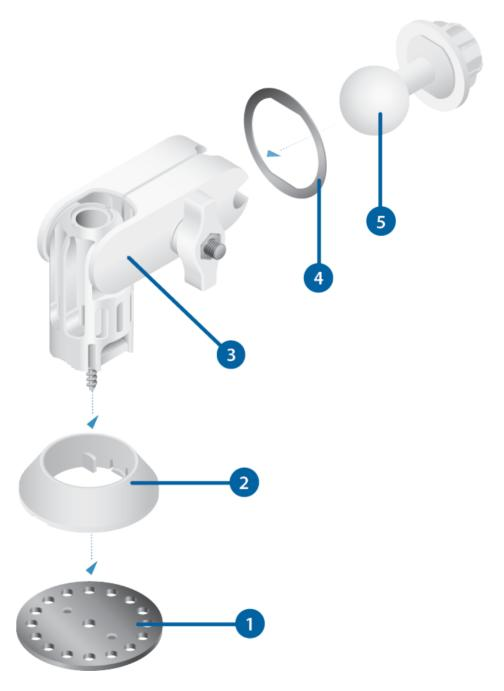
# Components



Note: The device's Lock Ring will also be used.

- NBE-5AC-Gen2
- NBE-M5-19

## Components

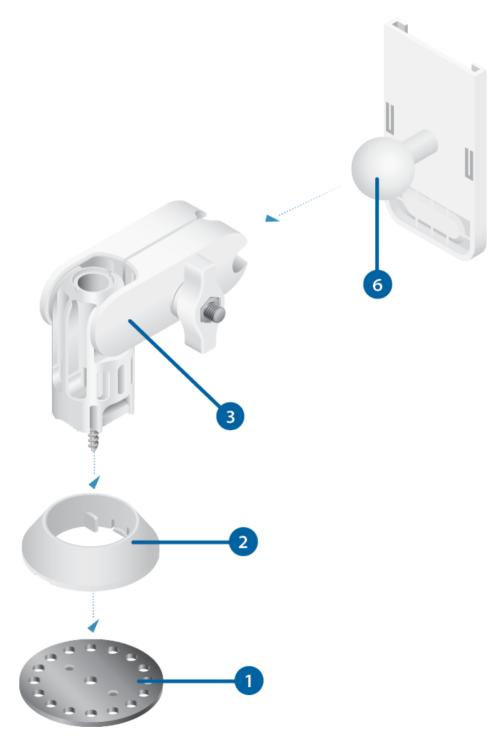


Note: The device's Lock Ring will also be used.

### Models

- loco5AC
- NS-5AC

## Components



# Installation

# Before You Begin

Insert the Mount Arm into the Rotation Collar and press until it is locked in.

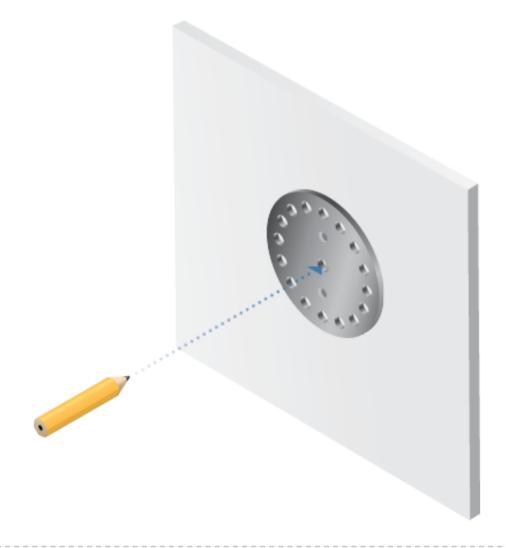




Note: The screw end should extend past the Rotation Collar for installation, as shown below.



1.




Optional



2.



3.



4.



5.




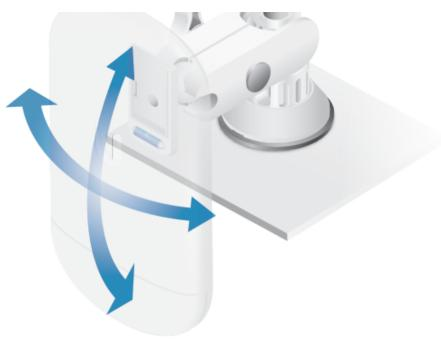
Note: Add the Ball Mount Washer when installing the NBE-5AC-Gen2 or NBE-M5-19.

OR



6.





7.



OR





# **Specifications**

Quick-Mount	
Dimensions	104 x 122 x 81 mm (4.09 x 4.80 x 3.19")
Weight	375 g (0.83 lb)
Device Support  Ball Mount Assembly Universal Ball Mount Universal Ball Mount with Ball Mount Washer	loco5AC, NS-5AC, or LTU-Lite NBE-2AC-13, NBE-M5-16, UBB, or GBE NBE-5AC-Gen2, NBE-M5-19

# **Limited Warranty**

#### ui.com/support/warranty

The limited warranty requires the use of arbitration to resolve disputes on an individual basis, and, where applicable, specify arbitration instead of jury trials or class actions.

# **Declaration of Conformity**

## **Online Resources**







© 2019-2020 Ubiquiti Inc. All rights reserved.